



MT1000+

# Master Tug

Electric Pedestrian Tug | MasterTug MT1000+ The MasterTug MT1000+ is designed to allow a single pedestrian operator to easily push, pull and steer wheeled loads weighing up to a maximum of 10,000 kg. As part of the MasterTug range, the MT1000+ features a mast secured at either end for strength and an automatic braking system that brings the tug and load to a stop if the controls are released. The tug uses hydraulic weight transfer for traction and the AC drive motor provides all the power it needs.

## **Industries**

### Suitable for use in a wide range of applications and sectors









Airports

Aerospace

Plastic and metal extrusion

Engine, Pump and Generator

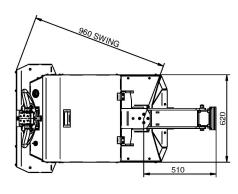
# **KeyBenefits**

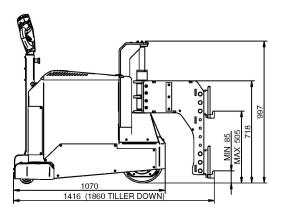
## 1 year full guarantee

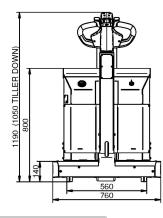
- Battery monitoring system
- FEA tested steel chassis
- Dual secured mast

- AC drive motor
- Self-adjusting castor guard
- Hydraulic weight transfer

# **ProductDimensions**







# **SafetyFeatures**

See our website for full technical details



Self-adjusting castor guard for foot protection



Automatic cut off as tiller arm returns to vertical



Anti-crush button



Emergency stop button

# **MaxLoadWeight**

#### See our website for full technical details





\*"Maximum load weight" is only a recommendation that we arrive at by estimating rolling resistance. Your environment and wheel type may affect this figure which is why we carry out a detailed technical evaluation on every project. All of our calculations include a "safe work load" factor to ensure safe operation in all circumstances.

## **TechnicalData**

#### See our website for full technical details

Identification	
Product code	
Recommended load weight - Castors	
Recommended load weight - Rails	

Machine weight including battery

Drive type

480 kg

Electric AC

MT1000+ 10000 kg 40000 kg

IP44

Drive type Electric AC
Parking brake Electromagnetic

Drive wheel type

Drive motor power

Polyurethane
2 kW

Controller type

AC
Variable machine speed

O.1 km/h - 5 km/h

Ingress Protection

Battery pack - sealed - 179Ah 24V - interchangeable

**Charging options** 

**Battery options** 

Charger - internal - 20A 24V - 110V-240V

Charger - external - 30A 24V - 110V-240V

**Additional equipment** 

Option - flashing safety light and motion bleeper

Option - two speed selector switch

Option - wireless control handset

Option - combi lock

Option - quick release coupling pins

Option - lifting and anchoring points

Option - battery protection system

Male coupling options

Coupling - male - height adjustable combi - large

Coupling - male - height adjustable box - large

Coupling - channel coupling body

Female coupling options

Coupling - female - combi - large

Coupling - female - box - large

To arrange a free demonstration, or for further information about our material handling solutions, please contact your local dealer

Metalgangen 16, , 2690 Karlslunde, , Denmark **Telephone:** +45 45877412 **Email:** info@repella.dk **Fax:** +45 45883084 **Website:** www.mastermover.com



# **AboutUs**

Located in Derbyshire, the UK's manufacturing hub, MasterMover is a British business success story with customers all over the world.

Our products are relied upon by market leading organisations and global brands across a broad cross-section of industries including Aerospace, Automotive, Pharmaceutical, Retail and Healthcare.

